

## BigFix Linux and Windows applications - middleware





# Special notice

Before using this information and the product it supports, read the information in Notices (on page xviii).

# Edition notice

This edition applies to version 9.5 of BigFix and to all subsequent releases and modifications until otherwise indicated in new editions.

# Contents

Chapter 1. Updates for Linux applications - middleware5
Enabling updates for Linux applications - middleware5
Gathering updates for Linux applications - middleware5
Viewing updates for Linux applications - middleware7
Updates for Linux applications - middleware in WebUI
Supported applications10
Chapter 2. Updates for Windows applications - middleware11
Enabling updates for Windows applications - middleware11
Gathering updates for Windows applications - middleware12
Viewing updates for Windows applications - middleware13
Updates for Windows applications - middleware in WebUI14
Supported applications
Chapter 3. Frequently asked questions17
Noticesxviii

# Chapter 1. Updates for Linux applications - middleware

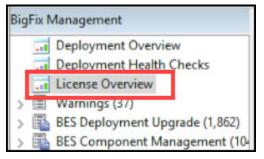
With Updates for Linux applications - middleware content site, customer can deploy updates to a vast number of third-party middleware applications.

## Enabling updates for Linux applications - middleware

You can enable updates for Linux applications from BigFix console.

Complete the following steps to enable **Updates for Linux applications** from the BigFix console licence overview dashboard:

1. Click Licence Overview on the BigFix Management navigation tree.



2. Click Compliance or Lifecycle domain on the Licence Overview dashboard.

Big	Fix License Overv	iew	Last Update: 7/14/2022 12:	56:53 PM	0	C	ē
		BIGFIX MOBILE	COMPLIANCE	LIF	ECYCLE		>
T							~

3. Navigate the site list and click Enable.

ENABLE	ciscoamp
ENABLE	paloaltonetworks
ENABLE	updateslinuxappsmiddleware
ENABLE	updateswindowsappsmiddleware
ENABLE	webui-ivr

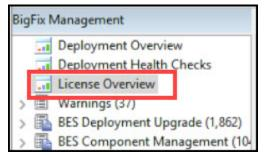
Note: The site name will be updateslinuxappsmiddleware or Updates for Linux Applications Middleware.

### Gathering updates for Linux applications - middleware

Use updates for Linux applications - middleware content site to submit a gather request to the BigFix server.

Complete the following steps to gather Updates for Linux applications:

1. Click Licence Overview on the BigFix Management navigation tree.



2. Click Compliance or Lifecycle domain on the Licence Overview dashboard.

Big	Fix License Overv	view	Last Update: 7/14/2022 1	12:56:53 PM	0	C	ē
		BIGFIX MOBILE	COMPLIANCE	LIF	ECYCLE		>
							~

A list of enabled site appears.

3. Navigate the site list and click Updates for Linux Applications Middleware.

BigFi	x License Ov	verview	Last Update: 7/14/2022	12:59:48 PM 🕜 🤇	C 🙃
		BIGFIX MOBILE	COMPLIANCE	LIFECYCLE	>
	ENABLED	Patching Support		4	^
	ENABLED	Updates for Linux Applications	Middleware	0	10
	ENABLED	Updates for Mac Applications		0	
	ENABLED	Updates for Windows Applicati	ions	2	
	ENABLED	Updates for Windows Applicati	ions Extended	2	

4. Click Gather on the site details pane.

ternal Si	te: Updates for Linux	x Applications Middleware	t
<u>Save</u>	Changes Discard Ch	nanges Gather Acd Eiles XRemove	
Details	Computer Subscrip	otions Operator Permissions Role Permissions	
-	Details		
	Туре	External Content Site	
	Current Version	0	
	Gather URL	http://sync.bigfix.com/cgi-bin/bfgather/updateslinuxappsmiddleware	

5. Click **OK** on the Gather Request Submitted dialog box.

Gather Request Submitted	×
A gather request was successfully submitted to the BigFix Server.	
ОК	

### Viewing updates for Linux applications - middleware

You can view all the contents of the site once the site has successfully gathered. Use **Show Non-Relevant Content**to view all the available contents. This will include both the relevant and non-relevant content.

To view the Fixlets and Tasks, click **Sites > External Sites > Updates for Linux Applications Middleware** in the All content domain.

1

**Note:** Use **Show Non-Relevant Content**to view all the available contents. This will include both the relevant and non-relevant content.

O B	igFix Co	onsole								1	×	<
Eile				Icols		Deb 9	Show Non-Belevant Content	Refresh Console				
All Co						L	Finlate and Teolia		Search Fixlets and Tasks		P	
	1 50	Patche	sfor	Amazon I	inux 2							

Click Fixlets and Tasks.

Content				Search Fixlets and Tasks	2
> Patches for Am		n ID	Name		
> Patches for Cen		100301	ASM - Oracle 11.	2.0 on Linux - 2020-10 - Audit Only - Preview	
> Patches for Cen		100302	RAC - Oracle 11.	2.0 on Linux - 2020-10 - Audit Only - Preview	
> Patches for Cen		100303	Oracle 11.2.0 on	AIX - 2020-10 - Audit Only - Preview	
> Patches for RHE		100304	Oracle 11.2.0 on	Linux - 2020-10 - Audit Only - Preview	
> Patches for RHE	7 (A)	100305	ASM - Oracle 18.	3.0 on Linux - 2021-04 - Audit Only - Preview	
> Patches for Ubu	ntu 0804	<000006 <	DAC 0 10	1 A 1 2021 A4 A 4+ AL R	>
> 🛐 Patches for Ubu	ntu 1804	Tests AFAA	Orada 11 20 an Uinara	2020 10 Audit Oals Bestien	
> Patches for Ubu	ntu 2004	Task: ASM - 0	Uracle 11.2.0 on Linux -	2020-10 - Audit Only - Preview	8
> N Patches for Win		P Take Act	ion / Edit   Copy	Export   Hide Locally Hide Globally   💥 Rer	nove
Patching Sunne		Description		-	
Updates for Line Fixlets and T	ux Applications Middleware asks (56)	Description	n Details Applicable	Computers (0) Action History (0)	
Analyses (0)		Desc	cription		

**Note:** You can expand the **Fixlets and Tasks** from the navigation tree to view the Fixlets and Tasks that you can take action on.

## Updates for Linux applications - middleware in WebUI

You can view content on Updates for Linux Application - middleware in WebUI.

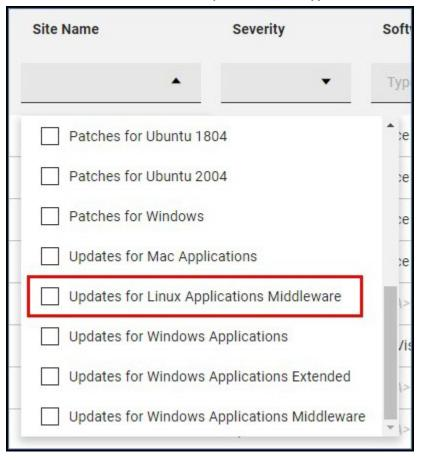
1. Login to WebUI.



Note: Use the same credentials that you use for BigFix console.

2. Select Patch from the Apps menu.

BIGFIX Devices	Apps -	Deployments	Reports
Overview <del>-</del>	CMEP		
	Content		
Numbers	Custom	e e	
196 Devices manag	Insights		
209 Critical patches	IVR		
96 Software packaç	MCM		
34.9k Custom tasks	Patch		



3. Use the filter in Site Name and select Updates for Linux Applications Middleware.

You applied a filter to view only content that relates to Updates for Linux Applications Middleware.

## Supported applications

The topic provides a list of supported applications for Linux middleware.

The following are the supported applications by Linux middleware:

- MariaDB
- MongoDB
- MySQL
- Oracle
- Postgresql

For an updated list of supported applications and current versions, see BigFix-provided content for Operating Systems and Applications or https://forum.bigfix.com/t/content-modification-updates-for-linux-applications-middleware-published-2022-07-19/42271.

# Chapter 2. Updates for Windows applications - middleware

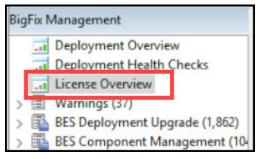
With Updates for Windows applications - middleware content site, customer can deploy updates to a vast number of third-party middleware applications.

### Enabling updates for Windows applications - middleware

You can enable updates for Windows applications from BigFix console.

Complete the following steps to enable **Updates for Windows applications** from the BigFix console licence overview dashboard:

1. Click Licence Overview on the BigFix Management navigation tree.



2. Click Compliance or Lifecycle domain on the Licence Overview dashboard.

Big	Fix License Overv	iew	Last Update: 7/14/2022 12:56:	53 PM	0	C	ē
		BIGFIX MOBILE	COMPLIANCE	LIFECYCLE		>	

3. Navigate the site list and click Enable.

ENABLE	paloaltonetworks				
ENABLE	updateslinuxappsmiddleware				
ENABLE	updateswindowsappsmiddleware				
ENABLE	webui-ivr				
	Rows per page:	All 🔻	1-283 of 283	1<	4

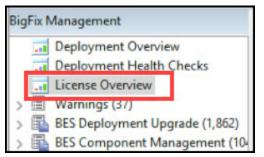
**Note:** The site name will be updateswindowsappsmiddleware or Updates for Windows Applications Middleware.

### Gathering updates for Windows applications - middleware

Use updates for Windows applications - middleware content site to submit a gather request to the BigFix server.

Complete the following steps to gather Updates for Windows applications:

1. Click Licence Overview on the BigFix Management navigation tree.



2. Click Compliance or Lifecycle domain on the Licence Overview dashboard.

BigFix	License Overv	view	Last Update: 7/14/2022 12:58:53 PM					
		BIGFIX MOBILE	COMPLIANCE	LIFECYC	LE	>		
-								

#### A list of enabled site appears.

3. Navigate the site list and click Updates for Windows Applications Middleware.

			>
ENABLED	Vulnerability Reporting	0	
ENABLED	Updates for Windows Applications Middleware	0	
ENABLED	Updates for Windows Applications Extended	2	
ENABLED	Updates for Windows Applications	2	
ENABLED	Updates for Mac Applications	0	
ENABLED	Updates for Linux Applications Middleware	0	
ENABLED	Patching Support	4	

4. Click **Gather** on the site details pane.

Save	Changes Discard Ch	anges Gather Acd Files 💥 Remove	
	1	otions Operator Permissions Role Permissions	
22			
-	Details		
*	Details Type	External Content Site	
-	Туре	External Content Site	
*	Туре		

5. Click **OK** on the Gather Request Submitted dialog box.

Gather Request Submitted	×
A gather request was successfully submitted to the BigFix Server.	
ОК	

### Viewing updates for Windows applications - middleware

You can view all the contents of the site once the site has successfully gathered. Use **Show Non-Relevant Content**to view all the available contents. This will include both the relevant and non-relevant content.

To view the Fixlets and Tasks, click Sites > External Sites > Updates for Windows Applications Middleware in the All content domain.

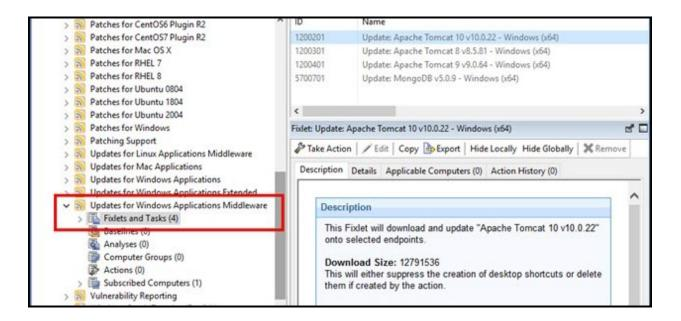


**Note:** Use **Show Non-Relevant Content**to view all the available contents. This will include both the relevant and non-relevant content.

0 B	igFix Co	nsole								-	×
Including the same strength				Iools		Deb 9	Show Non-Belevant Content	Refresh Console			
All Con	ntent		-			L	Findate and Teals		Search Fixlets and Tasks		P
	1 50	Patche	for	Amazon I	inux 2		141 m				

info

Click Fixlets and Tasks.



**Note:** You can expand the **Fixlets and Tasks** from the navigation tree to view the Fixlets and Tasks that you can take action on.

### Updates for Windows applications - middleware in WebUI

You can view content on Updates for Windows Application - middleware in WebUI.

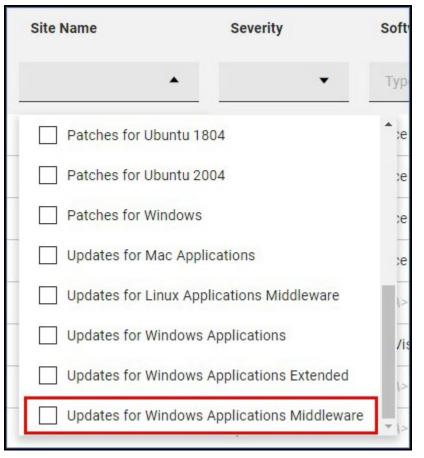
1. Login to WebUI.



Note: Use the same credentials that you use for BigFix console.

2. Select Patch from the Apps menu.

BIGFIX Devices	Apps -	Deployments	Reports
Overview -	CMEP		
	Content		
Numbers	Custom		
196 Devices manag	Insights		
209 Critical patches	IVR		
96 Software packaç	MCM		
34.9k Custom tasks	Patch		



3. Use the filter in Site Name and select Updates for Windows Applications Middleware.

You applied a filter to view only content that relates to Updates for Windows Applications Middleware.

### Supported applications

The topic provides a list of supported applications for Windows middleware.

The following are the supported applications by Windows middleware:

- Apache Tomcat
- MongoDB

For an updated list of supported applications and current versions, see BigFix-provided content for Operating Systems and Applications or https://forum.bigfix.com/t/content-modification-updates-for-windows-applications-middleware-published-2022-07-14/42233.

# Chapter 3. Frequently asked questions

Learn the answers to frequently asked questions about updates for Linux and Windows applications - extended.

#### How can I get the sites?

If you are a BigFix Compliance customer and have Master Operator access, you can enable the sites from **BigFix console > Licence Overview dashboard**. You have to do this only once per BigFix Root Server, then you assign which computers are subscribed to the site once the first gather is completed.

#### Can I deploy this contents directly to my production servers?

You must ensure that following process is completed before deploying the contents to the production servers:

- Test the content.
- Complete backing up before patching.
- Depending on the operating system or software, you may need to stop services before patching.
- You may need to stop services on other endpoint before patching the database on a separate endpoint. BigFix server Automation can help you in this process, but it is outside of the scope of a single Fixlet.

The content from these sites can be used within a BigFix server Automation plan to automate a complex server patching scenario.

#### Will the middleware sites be available in BigFix WebUI Patch Policies?

No, the complexity of patching middleware does not fit within the model of BigFix WebUI Patch Policies / Autopatch.

#### How can I request an application to be supported?

Please add an idea to our Products Ideas Portal, which is evaluated for possible additions to HCL's content stream. Make sure to add link to the software description, payload download, and other information that you think will help the evaluators.

## Notices

This information was developed for products and services offered in the US.

HCL may not offer the products, services, or features discussed in this document in other countries. Consult your local HCL representative for information on the products and services currently available in your area. Any reference to an HCL product, program, or service is not intended to state or imply that only that HCL product, program, or service may be used. Any functionally equivalent product, program, or service that does not infringe any HCL intellectual property right may be used instead. However, it is the user's responsibility to evaluate and verify the operation of any non-HCL product, program, or service.

HCL may have patents or pending patent applications covering subject matter described in this document. The furnishing of this document does not grant you any license to these patents. You can send license inquiries, in writing, to:

HCL 330 Potrero Ave. Sunnyvale, CA 94085 USA Attention: Office of the General Counsel

For license inquiries regarding double-byte character set (DBCS) information, contact the HCL Intellectual Property Department in your country or send inquiries, in writing, to:

HCL 330 Potrero Ave. Sunnyvale, CA 94085 USA Attention: Office of the General Counsel

HCL TECHNOLOGIES LTD. PROVIDES THIS PUBLICATION "AS IS" WITHOUT WARRANTY OF ANY KIND, EITHER EXPRESS OR IMPLIED, INCLUDING, BUT NOT LIMITED TO, THE IMPLIED WARRANTIES OF NON-INFRINGEMENT, MERCHANTABILITY OR FITNESS FOR A PARTICULAR PURPOSE. Some jurisdictions do not allow disclaimer of express or implied warranties in certain transactions, therefore, this statement may not apply to you.

This information could include technical inaccuracies or typographical errors. Changes are periodically made to the information herein; these changes will be incorporated in new editions of the publication. HCL may make improvements and/or changes in the product(s) and/or the program(s) described in this publication at any time without notice.

Any references in this information to non-HCL websites are provided for convenience only and do not in any manner serve as an endorsement of those websites. The materials at those websites are not part of the materials for this HCL product and use of those websites is at your own risk.

HCL may use or distribute any of the information you provide in any way it believes appropriate without incurring any obligation to you.

Licensees of this program who wish to have information about it for the purpose of enabling: (i) the exchange of information between independently created programs and other programs (including this one) and (ii) the mutual use of the information which has been exchanged, should contact:

HCL 330 Potrero Ave. Sunnyvale, CA 94085 USA Attention: Office of the General Counsel

Such information may be available, subject to appropriate terms and conditions, including in some cases, payment of a fee.

The licensed program described in this document and all licensed material available for it are provided by HCL under terms of the HCL Customer Agreement, HCL International Program License Agreement or any equivalent agreement between us.

The performance data discussed herein is presented as derived under specific operating conditions. Actual results may vary.

Information concerning non-HCL products was obtained from the suppliers of those products, their published announcements or other publicly available sources. HCL has not tested those products and cannot confirm the accuracy of performance, compatibility or any other claims related to non-HCL products. Questions on the capabilities of non-HCL products should be addressed to the suppliers of those products.

Statements regarding HCL's future direction or intent are subject to change or withdrawal without notice, and represent goals and objectives only.

This information contains examples of data and reports used in daily business operations. To illustrate them as completely as possible, the examples include the names of individuals, companies, brands, and products. All of these names are fictitious and any similarity to actual people or business enterprises is entirely coincidental.

#### COPYRIGHT LICENSE:

This information contains sample application programs in source language, which illustrate programming techniques on various operating platforms. You may copy, modify, and distribute these sample programs in any form without payment to HCL, for the purposes of developing, using, marketing or distributing application programs conforming to the application programming interface for the operating platform for which the sample programs are written. These examples have not been thoroughly tested under all conditions. HCL, therefore, cannot guarantee or imply reliability, serviceability, or function of these programs. The sample programs are provided "AS IS," without warranty of any kind. HCL shall not be liable for any damages arising out of your use of the sample programs.

Each copy or any portion of these sample programs or any derivative work must include a copyright notice as follows:

© (your company name) (year).

Portions of this code are derived from HCL Ltd. Sample Programs.

### Trademarks

HCL Technologies Ltd. and HCL Technologies Ltd. logo, and hcl.com are trademarks or registered trademarks of HCL Technologies Ltd., registered in many jurisdictions worldwide.

Adobe, the Adobe logo, PostScript, and the PostScript logo are either registered trademarks or trademarks of Adobe Systems Incorporated in the United States, and/or other countries.

Java and all Java-based trademarks and logos are trademarks or registered trademarks of Oracle and/or its affiliates.

Microsoft, Windows, Windows NT, and the Windows logo are trademarks of Microsoft Corporation in the United States, other countries, or both.

Linux is a registered trademark of Linus Torvalds in the United States, other countries, or both.

UNIX is a registered trademark of The Open Group in the United States and other countries.

Other product and service names might be trademarks of HCL or other companies.

## Terms and conditions for product documentation

Permissions for the use of these publications are granted subject to the following terms and conditions.

### Applicability

These terms and conditions are in addition to any terms of use for the HCL website.

### Personal use

You may reproduce these publications for your personal, noncommercial use provided that all proprietary notices are preserved. You may not distribute, display or make derivative work of these publications, or any portion thereof, without the express consent of HCL.

### **Commercial use**

You may reproduce, distribute and display these publications solely within your enterprise provided that all proprietary notices are preserved. You may not make derivative works of these publications, or reproduce, distribute or display these publications or any portion thereof outside your enterprise, without the express consent of HCL.

### **Rights**

Except as expressly granted in this permission, no other permissions, licenses or rights are granted, either express or implied, to the publications or any information, data, software or other intellectual property contained therein.

HCL reserves the right to withdraw the permissions granted herein whenever, in its discretion, the use of the publications is detrimental to its interest or, as determined by HCL, the above instructions are not being properly followed.

You may not download, export or re-export this information except in full compliance with all applicable laws and regulations, including all United States export laws and regulations.

HCL MAKES NO GUARANTEE ABOUT THE CONTENT OF THESE PUBLICATIONS. THE PUBLICATIONS ARE PROVIDED "AS-IS" AND WITHOUT WARRANTY OF ANY KIND, EITHER EXPRESSED OR IMPLIED, INCLUDING BUT NOT LIMITED TO IMPLIED WARRANTIES OF MERCHANTABILITY, NON-INFRINGEMENT, AND FITNESS FOR A PARTICULAR PURPOSE.